

YOUR ACCESS TO PSHE ASSOCIATION MATERIALS AND INTELLECTUAL PROPERTY RIGHTS

PSHE education is the school curriculum subject designed to keep children and young people safe, healthy and prepared for life, and work, in modern Britain. The best PSHE education is a partnership between parents/carers and schools — and this includes transparency regarding curriculum content and materials.

We are therefore delighted to provide parent/carer copies of all PSHE Association member materials that cover RSE (Relationships and Sex Education).

This is an example of such a resource. It has been shared with you as a parent/carer by the school or individual who is a PSHE Association member.

We are happy to grant access on this basis of giving you full, personal access to the resource contents, but appreciate your adherence to the following requirements regarding intellectual property rights given the resource is otherwise only accessible to schools and individuals that subscribe to PSHE Association membership.

INTELLECTUAL PROPERTY RIGHTS

We are the owner or the licensee of all intellectual property rights in the materials. These works are protected by copyright laws and treaties around the world. All such rights are reserved.

You may print off one copy, and may download extracts, of any page(s) for your personal use as a parent/carer of a pupil at your child's school.

You must not modify the paper or digital copies of any materials you have printed off or downloaded in any way, and you must not use any illustrations, photographs, video or audio sequences or any graphics separately from any accompanying text.

Our status (and that of any identified contributors) as the authors of the materials must always be acknowledged. You must not use any part of the materials for commercial purposes without obtaining a licence to do so from us or our licensors.

You are not permitted to copy, share — electronically (including social media) or otherwise — any part of our materials in breach of these terms of use. Your right to use such materials will cease immediately upon such a breach and you must, at our option, return or destroy any copies of the materials you have made.

Consent – Avoiding assumptions KS3 Year 8 Lesson 4



Learning objective

We are learning about common assumptions related to consent and how to challenge these.

Learning outcomes

- ☑ I can identify common assumptions relating to consent and explain why these are wrong
- ☑ I can explain the right to not give, or withdraw consent at any time and why this must be respected
- I can describe or demonstrate ways to avoid making assumptions related to consent, and strategies someone could se to not give or withdraw consent

© Medway Council 2021

Recall activ

In pairs, summarise everything you know about the concept of consent

You could do this in any format, for example:

- a short rap
- a 60 second news bulletin
- an acrostic poem



© Medway Council 202

In groups, discuss the statement and make notes on the following questions:

- Do you agree with the statement? Why / why not?
- If the first part of the statement is true, does that mean the second part must be true? Why / why not?
- Now do you think each person in the situation is feeling right now?
- What do you think might happen next?

When you have noted your responses to the first statement, pass your sheet to the next group.

© Medway Council 2021

- 1. Read part 1. List as many assumptions as you can that Mikey and Miranda might be making.
- 2. Read part 2. How might these assumptions make Miranda and Mikey behave differently when they get together?



© Medway Co. no

Assumptions and their consequences

3. Discuss:

- Where might Mikey's and Miranda's assumptions about sex have come from?
- Are the assumptions likely to help Mikey and Miranda have a positive, healthy, sexual experience? Why / why not?
- V/hat might help Mikey and Miranda to manage their assumptions and make for a better experience for both of them?
- How might these assumptions be similar or different in a same sex relationship?

© Medway Council 2021

A BETTER

A BETTER MEDWAY

Advising Miranda and Mikey

As a class, read part 3. Can you write some advice to either Miranda or Mikey, explaining all the different ways they could withdraw their consent?

What could they say to withdraw their consent?

How do you think a loving partner is likely to respond?


What could they do to show they are no longer consenting?

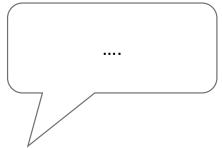
What might they do / say if their partner accused them of 'leading them on'?

© Medway Council 2021

🛱 ndpoint a 🗲 sessment

We are all going to say aloud a phrase or response that someone could use to not give, or to withdraw, consent.





© Medway Council 2021

Signposting support

If you would like further guidance or support:

• speak to a parent/carer, tutor, head of year, school nurse/counsellor or other trusted member of staff in the school

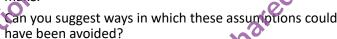
Visit:

- Parenti Carer copy for person • A Better Medway: www.abettermedway.co.uk
- Brook: www.brook.org.uk/help-advice
- Childline: www.childline.org.uk 0800 1111





More activities





© Medway Council 2021